# Saunation of the second second



Saunum's mission is to encourage more and more people to discover the sauna as an exceptionally pleasant and relaxing way to maintain their health.

Developing smart, safe, high-quality and healthy sauna solutions that are characterized by modern design, functionality and a pleasantly simple user experience is a subject close to our hearts.

### **KNOW-HOW**

# Skilled Work and Training

- Quality Work With extensive experience in sauna construction and trained staff who know how to deliver the best results. Built according to detailed shop drawings and specifications. Each sauna is as good as the previous one. Consistently high-quality results.
- Complete, thoughtful, and functional solutions. We use 3D modeling in design, Which helps to work out all details of the sauna cabin, reducing problems and errors during construction. Done right from the start – ensures a complete and functional final solution.



### **HIGH QUALITY**

### **Durable materials**

- High-Quality Materials. No compromises are made in the selection of materials. We use materials from renowned manufacturers that have passed compliance tests and meet European standards.
- Premium laminated wooden window frame unique solution developed specifically for the sauna. The window frame is glued together from two different woods. Painted pine outside, resistant to weather conditions and thermally modified aspen inside, ideal for the sauna environment, blending with the rest of the interior finish.



# SUSTAINABILITY

# **Energy Efficiency and Durability**

- Energy-efficient Carefully installed vapor and wind barriers minimize air leaks, playing a crucial role in achieving building energy efficiency. Reduced air leakage ensures the correct functioning of the mineral wool in wall constructions. The combination of vapor, wind barrier, and wool keeps the heat generated by the stove inside the sauna. This shortens heating time and saves energy.
- Sustainable 3D design provides a good basis for material optimization. As a result, production waste is minimal. Additionally, interior cladding is made from recycled wood.



# CUSTOMIZABILITY

# **Tailor-made Solutions**

• Create your own sauna with multiple color, material and design options and technological features to choose from. If you have your own design in mind, just let us know. We're more than happy to build your dream sauna and home spa!






## PORTABILITY

### Simply place your sauna wherever you want it

- Easy to install. The sauna is a complete solution and ready for transport. At the destination, it only needs to connect the main cable to the electrical panel, install the rainwater system, and base board around the sauna
- Portability Simply place your sauna wherever you want it. Our outdoor saunas have special hooks\* for easy lifting with a crane and they can also be moved with a forklift.

\* available with the Saunum AirCube series





# Saunum AirCube Space

Modern Design: Sleek and contemporary design with advanced features.

# Saunum AirCube Space

Modern Design: Sleek and contemporary design with advanced features.



External dimensions

Capacity with standard I-shaped bench

Weight

AirCube Space dre

	6.88 ft (depth) x 9.19 ft (width) x 8.16 ft (height)								
k	4–5 users								
	3528 lbs								
<u>a</u>	<u>wing</u> Saunum								

. . . . . . . . . . . . . .



# Saunum AirCube Terrace

Integrated Terrace: Combines sauna and home spa with an outdoor terrace.

# S Saunum AirCube Terrace

Integrated Terrace: Combines sauna and home spa wit



External dimensions

Capacity with standard I-shaped bench

Weight

AirCube Terrace dr

• • • •	
th	an outdoor terrace.
	6.88 ft (depth) x 9.19 ft (width) x 8.16 ft (height)
	4–5 users
	3528 lbs
<u>ra</u> ,	wing Saunum




# Saunum AirCube Double

Additional Space: Features a front room for added functionality.

# Saunum AirCube Double

#### Additional Space: Features a front room for added fund



•

# Saunum Aircube Series Technical Information


Outdoor cladding	Thermopine, hidden fixings
Front	Windows and door with wooden frames (colour: RAL 8007)
Glass	Double glazed, tempered
Insulation	Mineral wool
Roof	Protan SE 1,2 mm (PVC). Resistant to high and low temperatures, durable when exposed to UV light.
Lights	4 interior LED strips + outdoor LED lights

### EXTERIOR FINISH INTERIOR FINISH



GLASS

CLEAR









# Saunum Classic Mini

Nordic Design: Classic styling with functional and compact features.

# Saunum Classic Mini

Nordic Design: Classic styling with functional and comp



External dimensions

Capacity with standard I-shaped bench

Weight

**Classic Mini drawing** 

pact features.	
	,

6.89 ft (width) x 6.10 ft (depth) x 8.16 ft (height)

3 users

#### 2205 lbs



# Saunum Classic Mini - Mini

Ultra-Compact: Even more compact design for limited spaces.

# Saunum Classic Mini-Mini

Ultra-Compact: Even more compact design for limited



**External dimensions** 

Capacity with standard I-shaped bench

Weight

#### **Classic Mini-Mini drawing**

							·	•																				
•	•							•	•	·	·	·	•	·	·	•	•	•	•	•	•	•	•		•			
									•	•	•	·	•	•	•	•	·	·	•	•	·	·	•	•	•	•		
									•	•	•	·	•	•	•	•	•		•	•	·	•		•	•			
									•	·	•	•	•	•	•	•	•		-			•						
							·	-	•	•	·	•	•	-	•	•	-											•
-											·																	
	C				-						· ·																•	
													-				•			Ċ							,	•
	• •		•	,						-	,	-		•							-					-	:	
			,		_						· 																	
																	•							-		-	'	
		-	-											,												·		·

#### 4.43 ft (width) x 6.73 ft (depth) x 8.14 ft (height)

2-3 users

#### 1764 lbs



# sau

# S Classic Mini & Mini-Mini Technical information

Outdoor cladding	Finely sawn spruce
Exterior finish	Black colour
Interior	Thermo Aspen
Door & Glass	8 mm tempered
Flooring	PVC
Lights	LED strips behind backrest and under the upper bench (down)

#### **EXTERIOR FINISH**

#### **INTERIOR FINISH**





#### GLASS





# The Sauna of the Next Century

#### saunum.com